



For safe and reliable operation, it is essential to read the user's manual carefully before using this equipment.

SUMITOMO NACCO MATERIALSS HANDLING continually upgrades and improves its products. Actual features and specifications may therefore differ slightly from those described in this catalog.



# SUMITOMO NACCO MATERIALS HANDLING

### SUMITOMO NACCO MATERIALS HANDLING SALES CO., LTD.

2-18, Heiwajima 3-chome, Ota-ku, Tokyo, 143-0006 JAPAN Phone: 81-3-6404-3262 Fax: 81-3-6404-3272



SUMITOMO NACCO MATERIALS HANDLING CO.,LTD., manufacturer of forklift trucks and materials handling equipments, uses a quality management system certified compliant with ISCO001




SUMITOMO NACCO MATERIALS HANDLING CO.,LTD., manufacturer of forklift trucks and materials handling equipments, uses an environmental management system certified compliant with ISO14001.

Manufactured by

### SUMITOMO NACCO MATERIALS HANDLING CO., LTD.

2-75, Daitoh-cho, Obu-shi, Aichi-ken, 474-8555 JAPAN Phone: 81-562-48-5251 Fax: 81-562-48-5396





# Powerful, high-speed forklifts for efficient handling of large, heavy loads!

Rugged power, nimble footwork, and excellent controllability. Incorporating the latest in electronics technology, SUMITOMO's new range of 3.5~4.0 ton large electric forklifts can handle heavy loads and large, cumbersome goods with ease and reliability.



# Outstanding working performance that beats the pack!

# Top class speed

High-performance motors installed for travel and goods handling, to boost operation efficiency and shift large, heavy loads smoothly and speedily.

# **Compact body**

Unbelievably compact body for a heavy-duty forklift. Nifty maneuvering round narrow warehouse aisles.

Travel speed

18.0 km/h (unladen)

ifting speed

180 mm/s (unladen



# All the features needed for comfort on the job

# Easy-to-read multi-display screen

Multi-display screen gives data on vehicle status, including travel speed, battery discharge indication, password entry, and operation management.

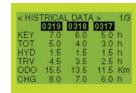




Display shows data according to vehicle status: speedometer and battery discharge indicator during travel, and digital clock and battery discharge indicator when stationary.



Operator can select from 3 working modes: 'energy-saving' mode, mid~high power plus hyper mode, and 'my' mode, which allows operator to make own



Operational data including several hour meters, travel distance, and charging time, are recorded for weekly periods.



For security, password entry feature requires a numeric code to be input before the vehicle can be switched ON. Up to 10 codes can be pre-set.

# High energy-saving performance

All the braking energy generated when reducing speed, by releasing accelerator, applying brake, shifting levers, etc., as well as inertia in mast, is returned to the batteries for high energy efficiency.

- Neutral regenerative
- •Brake pedal regenerative
- •Shift lever regenerative
- Hydraulic regenerative

# Open step for easy access

Wide, low step for ready mounting/ dismounting, despite the vehicle's large size.



# Adjustable seat

Operator's seat slides forward/back for adjustment at the optimal position to keep operator free of fatigue over long stretches.



# Tilt-adjustable steering wheel

Steering wheel can be adjusted at the most comfortable angle for the operator.



# Heavy-duty head guard

Large, heavy-duty head guard keeps operator safe.



# **Auto power-OFF**

Power switches OFF automatically if the vehicle is not operated for more than 15 mins. Power is not wasted due to operator's oversight.

# Advantages of AC drive system

### Moto

1. Simple, robust structure

Stator coil and rotor are only major components. Bearing only part that may require replacement.

Maximum torque is limited, reducing risk of overheating

Thermo sensor reports stator coil temperature to control system, to protect motor from overheating. Transistors in the controller are similarly protected.

3. Large torque at high speed

Large torque even in mid- to high-speed range allows good acceleration

4. Large regenerative torque

Large regenerative torque provides good maneuverability.

### Controller

1. No F/R contactor or regenerative contactor required

Crisp response, reduced maintenance, and less noise.

2. Regenerative braking throughout speed

Regenerative braking from zero to top speed improves driveability and recovers more

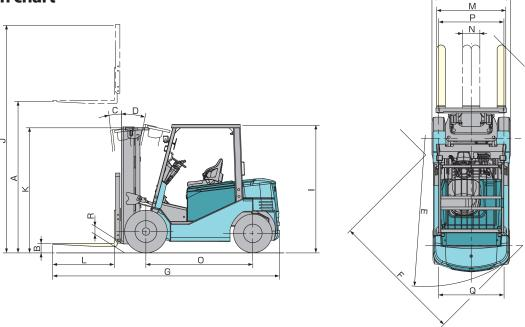
 Excellent control across speed range Consistently high controllability from low to high speed.

SUMITOMO

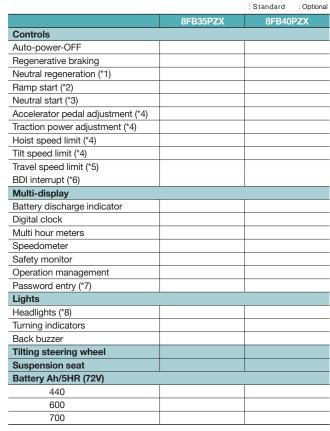
# **Specifications**

Model				8FB35PZX	8FB40PZX
Performance					
Capacity			kg	3,500	4,000
With load center at			mm	600	600
Max. Lifting height		Α	mm	3,010	3,010
Standard free lift		В	mm	150	145
Tilt of mast (Forward/backward)		C/D	digree	6/12	6/12
Travel speed	Unladen		km/h	18.0	18.0
(Standard tread)	Laden		km/h	17.0	16.5
Liftingspeed	Unladen		mm/s	480	480
	Laden		mm/s	370	350
Minimum turning radius		Е	mm	2,570	2,720
Equal aisle width			mm	2,300	2,370
Dimensions					
Overall length	with forks	G	mm	3,940	4,085
Overall width		Н	mm	1,360	1,360
Height	Canopy guard	I	mm	2,215	2,280
	Extended mast	J	mm	4,250	4,250
	Collapsed mast	K	mm	2,170	2,170
Fork length		L	mm	1,070	1.070
Fork spread	MaxMin.	M/N	mm	1,200-300	1,200-300
Wheelbase		0	mm	1,855	2,000
Tread	Front/Rear	P/Q	mm	1,130/1,140	1,130/1,140
Ground clearance	Mast	R	mm	140	140
Unladen weight	w/ standard battery		kg	5.720	5.950
	w/o battery		kg	4,390	4,410
Tire				7	, -
Front wheels				2.50-15-16PR (I)	2.50-15-18PR (I)
Back wheels				7.00-12-12PR (I)	7.00-12-12PR (I)
Electrical Component	s			()	()
Control type	Drive			FET inverter	FET inverter
	Hoist			FET inverter	FET inverter
	Steering			IGBT chopper	IGBT chopper
Drive motor	Type			AC induction	AC induction
	Rated output		kW	10.3	10.3
Hoist motor	Туре			AC induction	AC induction
	Rated output		kW	20.9	20.9
Power steer motor	Туре			DC permanent magnet	DC permanent magnet
	Rated output		kW	1.2	1.2
Battery compartment	W × L × H		mm	710 × 1,028 × 780	800 × 1,028 × 780
Battery capacity	Minimum	Vo	It × Ah/hr	72 × 440/5	72 × 600/5
	Maximum		It × Ah/hr	72 × 600/5	72 × 700/5
Dual Tire	HIGAIIIGIII	٧٥	1. O / WI/III	12 × 000/0	12 × 100/0
Overall width			mm	1,760	1,760
Tread	Front		mm	1,305	1,305
Unladen weight	w/o battery		kg	4.440	4.460
Tyre size	Front		ry	7.00-15-10PR (I)	7.00-15-10PR (I)
Tyre SIZE	1 10111			1.00-13-10FN (I)	1.00-10-10FH (I)

## **Dimension chart**

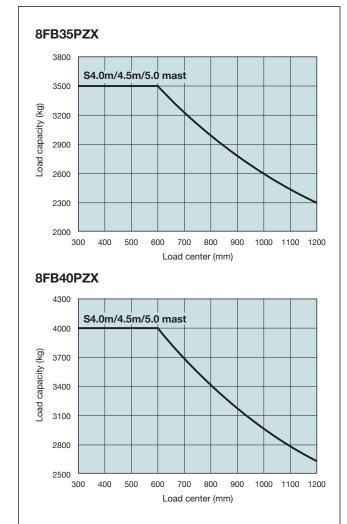


## **Main Accessories**



- \*1 Releasing accelerator during travel activates regenerative braking to slow
- vehicle speed.
  \*2 When starting on a grade, automatic torque adjustment prevents roll-back.
- \*3 If the key is switched ON with travel lever engaged or accelerator depressed, vehicle is held stationary and an error message is displayed.
   \*4 Acceleration, and power, hoist and tilt speeds can be adjusted to match job
- requirements.
- \*5 Max. speed can be set to conform with workplace speed limit.
- \*6 When battery charge falls below 20%, hoist speed is first reduced by 50%, then fork operation stops altogether, to prevent damage to batteries.
- \*7 10 different codes can be pre-set.
- \*8 With warning buzzer.

# **Load Capacity Charts**



### Masts

Max. lifting height	8FB35/40PZX				
3000mm					
3300mm					
3500mm					
3700mm					
4000mm					
4300mm					
4500mm					
4700mm					
5000mm					
5300mm					
5700mm					
6000mm					
0, 1, 1, 1,					

Standard mast High mast 3-stage full-free mast full-free mast

# **Options**

- Long fork
- Extension fork High backrest
- Wide carriage
- •Double tires
- Pneumatic solid tires
- Colored tires
- Windscreen
- Rear view mirror
- •Left-hand shift levers
- Working lights
- Rotating lights
- •Forward/reverse chime
- •Forward/reverse melody alarm
- •Battery top up device
- Spare battery

5 6